JOHNNY BEARD COMPANY

WWW.JOHNNYBEARDCOMPANY.COM

14308 E 11th St. Tulsa, OK 74108 918.694.6812 johnny@johnnybeardcompany.com







JOHNNY BEARD COMPANY

America's leading manufacturer of fireplace bellows, Johnny Beard Company was established in 1975 by Johnny & Rosemary Beard. Johnny utilized his expertise in woodworking, leatherworking, and metalworking to create fireplace bellows that were both fully functional and aesthetically pleasing.

In 1979 Johnny Beard Company set up a bellows factory in Tulsa, Oklahoma. Johnny's ink drawing of this workshop can be seen on the tag of every Johnny Beard bellows. Johnny Beard Company still operates out this old workshop in Tulsa, Oklahoma.

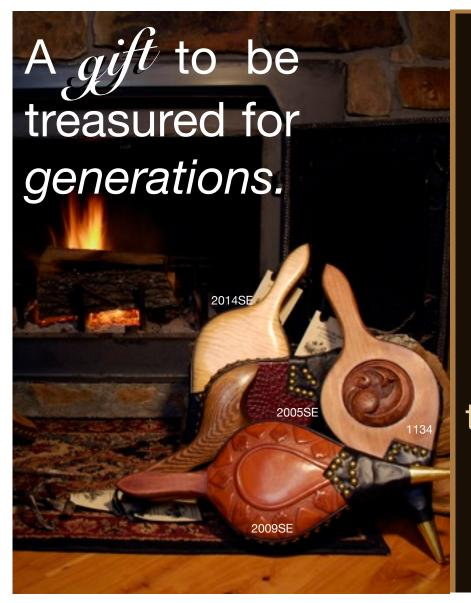
Over the years Johnny Beard bellows have come to be recognized as superior quality fireplace products and Johnny Beard is regarded as one of the "most creative men in the fireplace industry". All Beard products are handcrafted with the utmost care. Johnny still hand signs each product which serves as a mark of excellence. Johnny Beard products are now sold all over the world and have been featured in many noted industry publications as well as on HGTV.





© JOHNNY BEARD COMPANY 2010

WWW.JOHNNYBEARDCOMPANY.COM




Bringing warmth & charm to homes around the world...

Johnny Beard bellows are all hand-signed by Johnny Beard and feature...



QUALITY WOODS





BRASS NAILS & NOZZLES

EXCELLENT SMOOTH & SUEDE LEATHER






2008SE

Exquisite Special Edition bellows with raised turtle back and leather cover, hand-carved in stylized egg and dart pattern.
















© JOHNNY BEARD COMPANY 2010











2004SE

Gracefully curved, overlaid handle, finished in maple, walnut, oak or cherry. (p. 4)

2005SE

Exotic reptile print leather with gracefully curved oak handle. (p.6)

2008SE

Leather cover hand-carved in classic egg and dart pattern, with raised turtle back. (p.5)







2009SE

Leather covered top with intricate sawtooth lacing. (p.7)

2010SE, 2011SE 2010SE features exotic alligator print leather over raised turtle back. 2011SE features exotic lizard print. (p.8)

2014SE Beautifully figured tiger maple with raised turtle back. (p.9)

All *Special Edition* Bellows include head to head nails and special hand-stamped nozzles. Each bellows features only the finest woods & leather and is hand-signed by Johnny Beard. "A thing of beauty is a joy forever..." -John Keats

JOHNNY BEARD COMPANY







JOHNNY BEARD COMPANY







ANTIQUE PINE

Rustic pine, genuine suede finished leather. Decorative nails and hand formed brass nozzle. **Model#** 1010

ROSETTE

COPP

Piy opher hawers, eit yaggles orn ti sumbloat alohe plok. Su havo loasor cakso tgu pwuructs tyu InfuBwain. **Model#** 1021

ZEPHYR

Profiled edge on handle, genuine suede finished leather. Decorative nails and hand formed brass nozzle. **Model#** 1030



SMALL OAK

Dark or natural solid oak, genuine suede finished leather. Decorative nails and hand formed brass nozzle. Nam# 1040





Dark or natural solid oak, copper trim, genuine suede finished leather. Decorative nails and hand formed copper nozzle. **Model#** 1050

ROUND BACK Solid pine with sculpted raised back, dark hand-waxed finish, genuine suede finished leather. Model# 1060



SMALL TWIN VALVE Double air intake valves, available in walnut, cherry, maple, natural or dark oak, fine full grain leather. Model# 1070



SMALL TWIN VALVE LONG HANDLE Long handle for extended reach, double air intake valves, walnut, cherry, maple, natural or dark oak fine full grain leather. Model# 1071

LARGE TWIN VALVE Large bellows good for larger fireplaces, available in walnut, cherry, maple, patural or dark cak, fine full

fireplaces, available in walnut, cherry, maple, natural or dark oak, fine full grain leather. **Model#** 1080

JOHNNY BEARD COMPANY







QUEEN ANNE

Carved shell motif, available in walnut, cherry and maple finish, full grain leather. Model# 1090

PENNSYLVANIA PINE

Inspired by Pennsylvania Dutch folk art, traditional heart-shaped air intake valve. **Model#** 1100

LONG JOHN

Solid eastern pine, extra long handle for extended reach, dark hand-waxed finish. **Model#** 1110







ENGLISH OAK

Traditional English pattern, available in natural or dark oak, solid oak, fine full grain leather. **Model#** 1120

JAMESTOWN

Raised back, double air valves, available in walnut, maple, cherry, natural or dark oak , fine full grain leather.

Model# 1130

ALEXANDRA

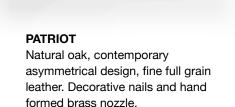
Classical carved motif on face, available in walnut, maple, cherry, natural or dark oak, fine full grain leather.

Model# 1134

Wood Finishes







Model# 1140



ALYSSA

Carved shell motif on raised back, double air valves, available in walnut, cherry, maple, natural or dark oak, fine full grain leather. **Model#** 1131